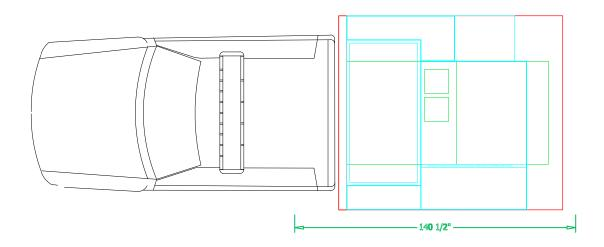
| PRFI TMTNARY | DRAWING - | FOR LAYOU | T PHRPOSES | ONI Y |
|--------------|-----------|-----------|------------|-------|

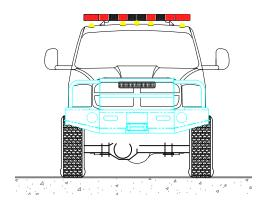
| REVISIONS |             |      |    |  |  |
|-----------|-------------|------|----|--|--|
| REV       | DESCRIPTION | DATE | BY |  |  |
|           |             |      |    |  |  |

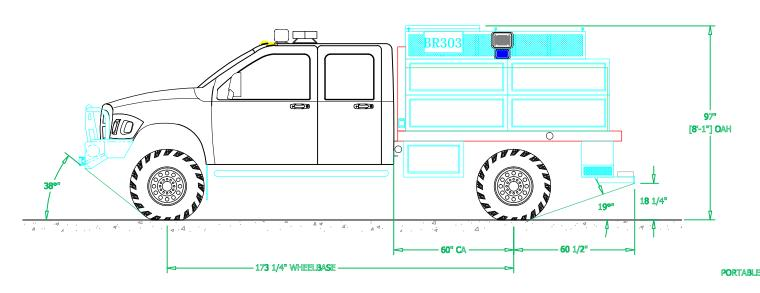
NOTE 1: Do not scale drawing. This drawing is for general truck configuration only.

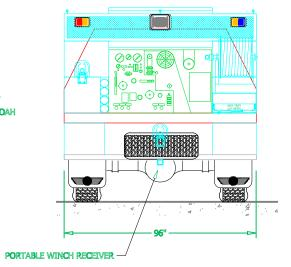
All items and dimensions shown are approximate and may vary with final production. The drawing may not provide illustration for all items in the specification. In all situations where the drawing may contradict the specification, the specifications shall provide. This drawing and all data herein are provided as confidential materials and shall not be reproduced without written consent of the manufacturer.

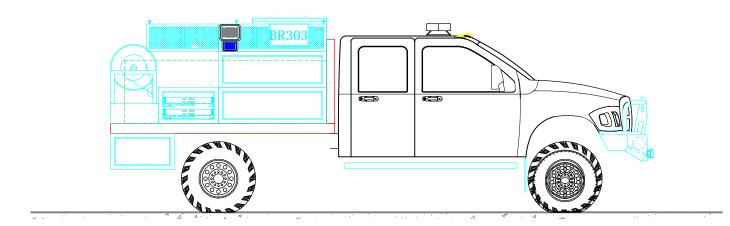
NOTE 2: Chassis frame height will change due to sole characteristics, loading and tire dimensions which will effect the overall height dimension shown. Any overall height restrictions should tale this into consideration and allow approximately 2-3 inches of tolerance.











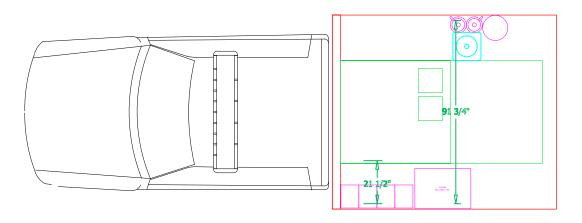


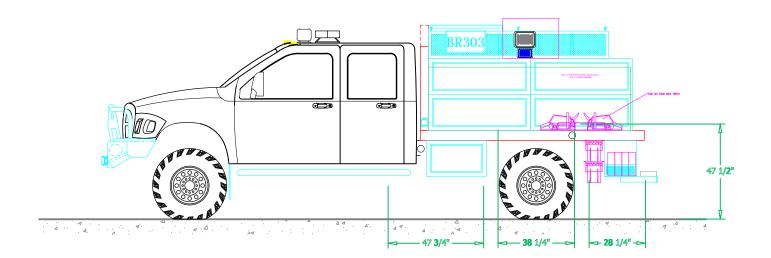
**SVI FIRE & RESCUE TRUCKS**3842 REDMAN DRIVE, FORT COLLINS, CO 80524 PHONE 970-297-7100, FAX 970-297-7099

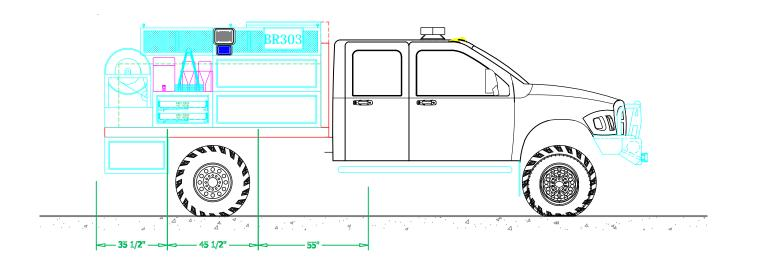
FIRE/MEDICAL DEPT.


|  | •               |                       |                  |         |         |  |
|--|-----------------|-----------------------|------------------|---------|---------|--|
| BODY SIZE: • UNIT TYPE: T6 - BRUSH TRUCK |                 |                       |                  |         |         |  |
| BODY MATERIAL: VARIOUS                   |                 | TRUCK NO: SVI #1076   |                  |         |         |  |
| CHASSIS TYPE: DOI                        | COMPANY         | WHEELBASE: 173.3"     |                  |         | 3.3"    |  |
| 5500                                     |                 | CAB TO AXLE:          |                  |         | 60.0"   |  |
| FOUR DOOR                                |                 | OVERALL LENGTH (OAL): |                  | SEE DWG |         |  |
|  |                 | OVERALL WIDTH (OAW):  |                  |         | 98.0"   |  |
|  |                 | OVERALL HEIGHT (OAH): |                  | ):      | SEE DWG |  |
| DRAWN BY: SOG                            | DATE: 3/20/2018 |                       | SCALE: 1/4" = 1" | -0"     |         |  |
| DRAWING NO: Surprise_AZ_T6_PreCon1       |                 | SHEET                 | 1 OF             | 2       |         |  |

## PRELIMINARY DRAWING - FOR LAYOUT PURPOSES ONLY

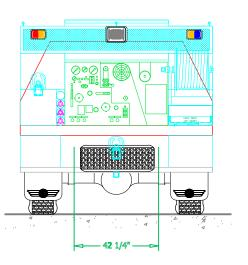








NOTE 1: Do not scele drawing. This drawing is for general truck configuration only. All items and dimensions shown are approximate and may vary with final production. The drawing may not provide illustration for all items in the specification. In all situations where the drawing may contradict the specifications, the specifications shall provide. This drawing and all data herein are provided as confidential materials and shall not be reproduced without written consent of the manufacturer.





 DRAWN BY: SOG
 DATE: 3/20/2018
 SCALE: 3/32" = 1'-0"

 DRAWING NO: Surprise\_AZ\_T6\_PreCon1
 SHEET 2 OF 2