

Honolulu, HI Walk-In Heavy Rescue #1090

Chassis

Cab: Spartan Metro Star LFD with 20" RR Engine: Cummins X-15 565 HP Transmission: Allison Gen V-E Wheelbase: 186"

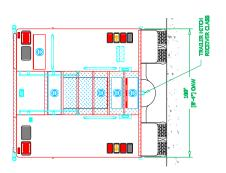
Body

Material: Aluminum Body Length: 16' Overall Height: 10' - 8" Overall Length: 30' - 8"

Features

Weldon V-MUX Multiplexed 12-Volt Electrical System Western Mule Telescopic Boom Crane SlideMaster Structural-Steel Slideout Trays Ramsey 9,000-Ib. 12-Volt Electric Winch Rear Step Compartment with Single Lift-Up Door Cab/Body Walk-Through Connection Interior Desks, Cabinets and Overhead Cabinets OnScene Solutions Compartment Lighting (3) SCBA Cylinder Storage Compartments Gast Model 5HCD-10-M550X Air Compressor





Z/T /2.

÷

2

ų,

ď

. . .

١ ا

4

1

- - A

. 7

12 1/2" 4

0

-1

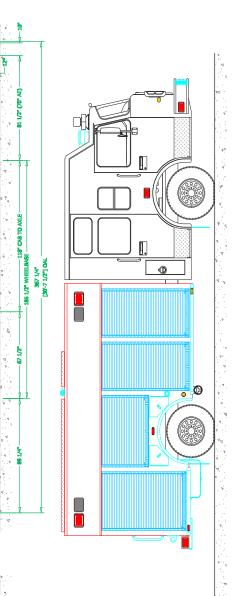
h

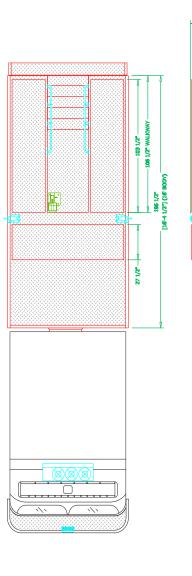
0

(A

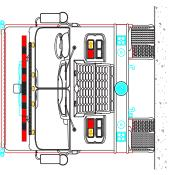
Ĩ

1





_



See more at svitrucks.com