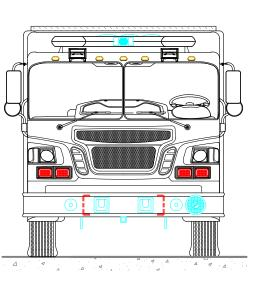
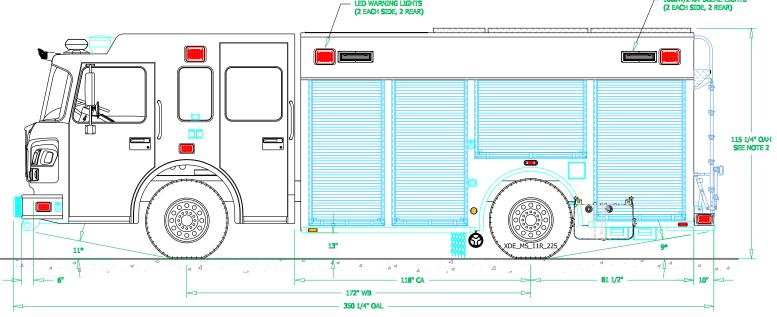
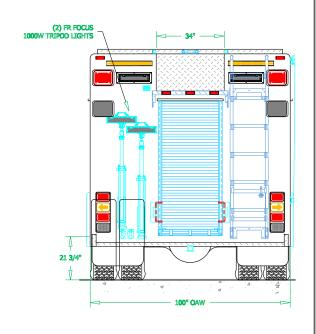


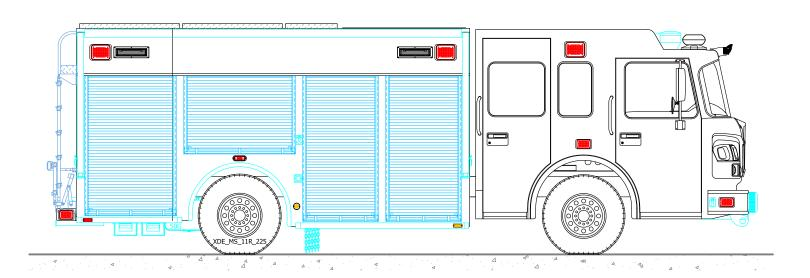
NOTE 1: Do not scale drawing. This drawing is for general truck configuration only. All items and dimensions shown are approximate and may vary with final production. The drawing may not provide illustration for all items in the specification. In all situations where the drawing may contradict the specifications, the specifications shall provide. This drawing and all data herein are provided as confidential materials and shall not be reproduced without written consent of the manufacturer.

NOTE 2: Chassis frame height will change due to axie characteristics, loading and tire dimensions which will effect the overall height dimension shown. Any overall height restrictions should take this into consideration and allow approximately 2-3 inches of tolerance.







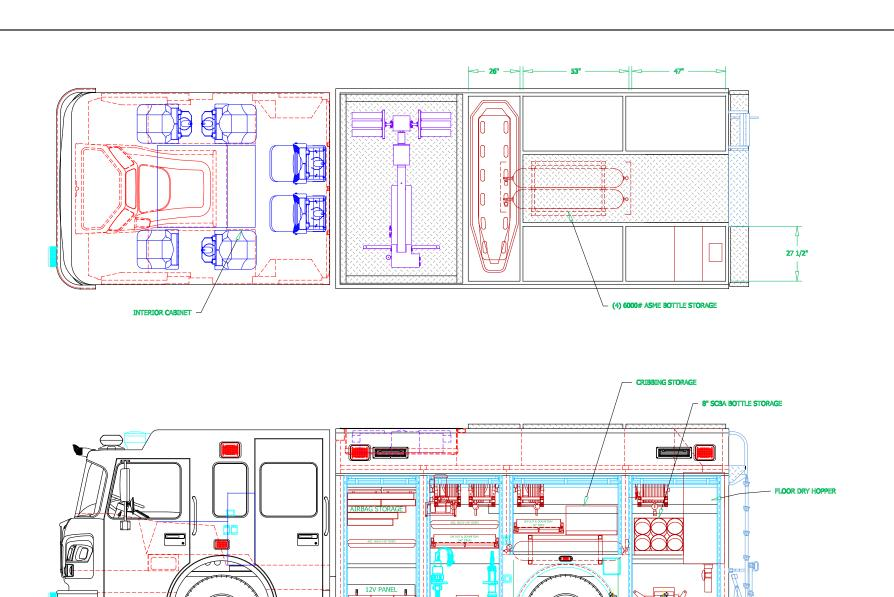




1511 E. 11th STREET, LOVELAND, CO 80537 PHONE 970-667-5146, FAX 970-667-3343

## EAST GREAT PLAIN VOLUNTEER FIRE COMPANY


BODY SIZE: 16' BODY	UNIT TYPE: HEAVY RESCUE
BODY MATERIAL: 3/16" ALUMINUM	TRUCK NO:
CHASSIS TYPE: SPARTAN	WHEELBASE: 172"
GLADIATOR MFD	CAB TO AXLE: 118"
4 DOOR	OVERALL LENGTH (OAL): 357 1/4"
10"RR	OVERALL WIDTH (OAW): 100"
TO RR	OVERALL HEIGHT (OAH): 117 1/4"
DRAWN BY: HJR DATE: FEBRUARY 27, 2	009 SCALE: 1/4" = 1' - 0"
DRAWING NO. FASTGREATPLAIN CT HR 16 PRECON 1 dwg SHEET 1 OF 2	



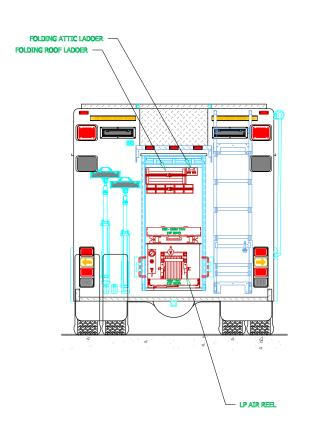
6

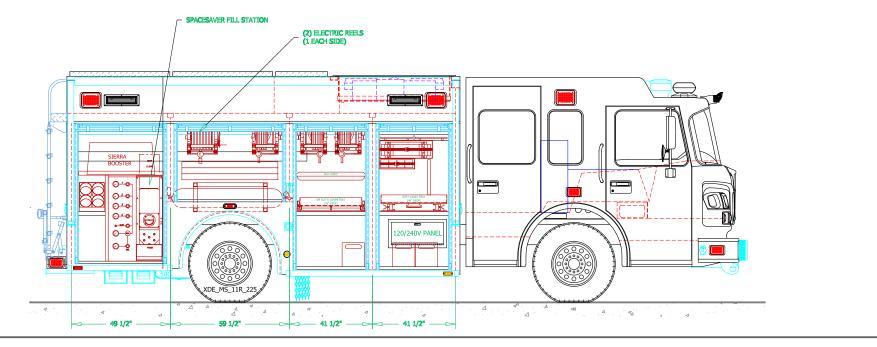
- 42 1/4" ------

34 1/4" --> 34 1/4" --> 52 1/4" -



NOTE 1: Do not scale drawing. This drawing is for general truck configuration only. All items and dimensions shown are approximate and may vary with final production. The drawing may not provide illustration for all items in the specification. In all situations where the drawing may contradict the specifications, the specifications shall prevail. This drawing and all data herein are provided as confidential materials and shall not be reproduced without written consent of the manufacturer.





POLY BOXES -

