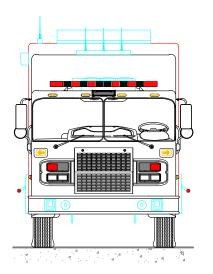


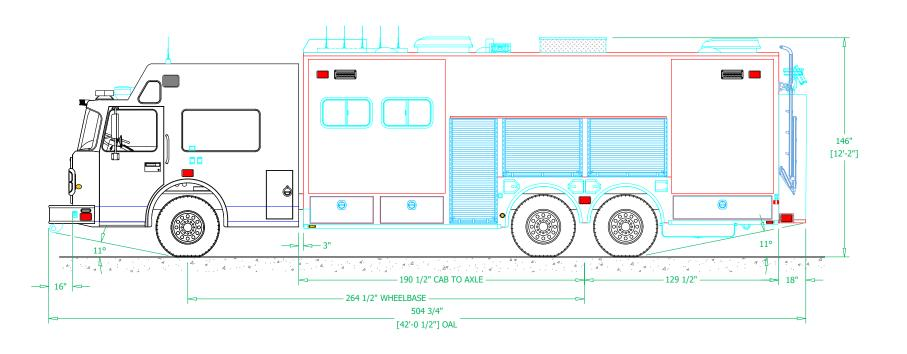
PRELIMINARY DRAWING - FOR LAYOUT PURPOSES ONLY

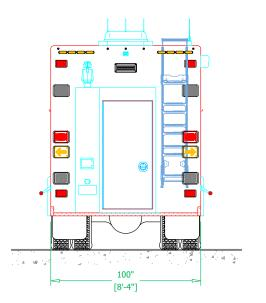
	REVISIONS					
REV	DESCRIPTION	DATE	BY			

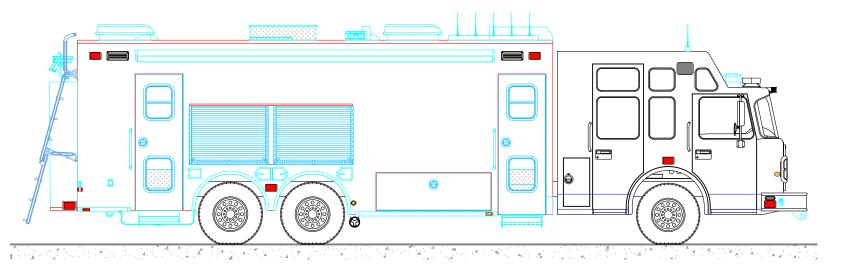
NOTE 1: Do not scale drawing. This drawing is for general truck configuration only. All items and dimensions shown are approximate and may vary with final production. The drawing may not provide illustration for all items in the specification. In all situations where the drawing may contradict the specifications, the specifications shall prevail. This drawing and all data herein are provided as confidential materials and shall not be reproduced without written consent of the manufacturer.

NOTE 2: Chassis frame height will change due to axle characteristics, loading and tire dimensions which will effect the overall height dimension shown. Any overall height restrictions should take this into consideration and allow approximately 2-3 inches of tolerance.












SVI FIRE & RESCUE TRUCKS
3842 REDMAN DRIVE, FORT COLLINS, CO 80524 PHONE 970-297-7100, FAX 970-297-7099

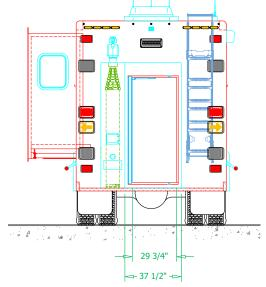
## DANGEROUS GOODS UNIT

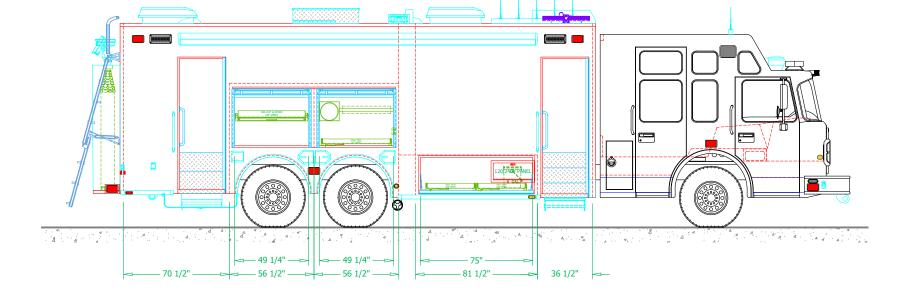
BODY SIZE: 26' BOD	Υ	UNIT TYPE: DANGEROUS GOODS				
BODY MATERIAL: 3/16" ALUMINUM			TRUCK NO: SVI #xxx			
CHASSIS TYPE: SPA	WHEELBASE:			SEE DWG		
GLADIATOR CLASSIC		CAB TO AXLE:			SEE DWG	
ELFD 24" RR			OVERALL LENGTH (OAL):			
			OVERALL WIDTH (OAW):			
THI	OVERALL HEIGHT (OAH):		SEE DWG			
DRAWN BY: HJR	DATE: November 20, 2020		SCALE: 3/16" = 1	L'-0"		
DRAWING NO: Edmor	ton AB hz26 PreCon1			SHEET	1 OF 3	

PRELIMINARY DRAWING - FOR LAYOUT PURPOSES ONLY



NOTE 1: Do not scale drawing. This drawing is for general truck configuration only. All items and dimensions shown are approximate and may vary with final production. The drawing may not provide illustration for all items in the specification. In all situations where the drawing may contradict the specifications, the specifications shall prevail. This drawing and all data herein are provided as confidential materials and shall not be reproduced without written consent of the manufacturer.





----- 49 1/4" ----**-**>

— 56 1/2" —

— 49 1/4" —

**→**— 56 1/2" —

40 1/4" --- 40 1/4" ---

→ 46 3/4" → 35 1/2"

**→** 46 3/4" **→** 

4 4 4 4 4

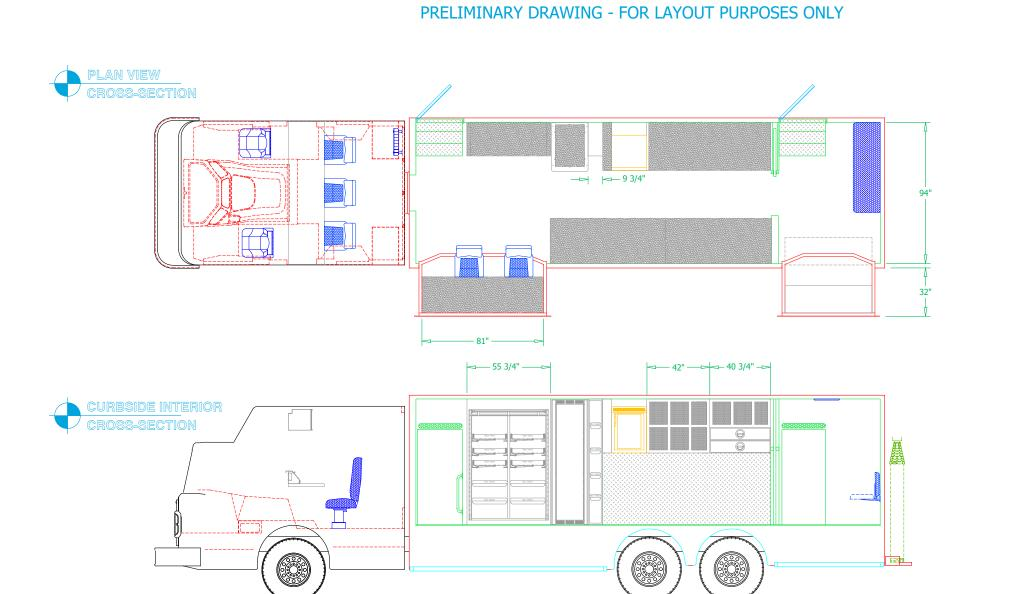


3842 REDMAN DRIVE, FORT COLLINS, CO 80524 PHONE 970-297-7100, FAX 970-297-7099

DANGEROUS GOODS UNIT

DRAWN BY: HJR DATE: November 20, 2020 SCALE: 3/16" = 1'-0" DRAWING NO: Edmonton AB hz26 PreCon1

SHEET 2 OF 3

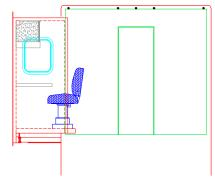


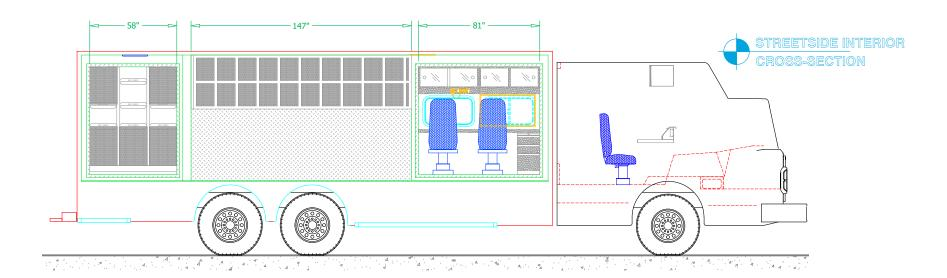
The same of the sa

DATE BY DESCRIPTION

NOTE 1: Do not scale drawing. This drawing is for general truck configuration only. All items and dimensions shown are approximate and may vary with final production. The drawing may not provide illustration for all items in the specification. In all situations where the drawing may contradict the specifications, the specifications shall prevail. This drawing and all data herein are provided as confidential materials and shall not be reproduced without written consent of the manufacturer.









3842 REDMAN DRIVE, FORT COLLINS, CO 80524 PHONE 970-297-7100, FAX 970-297-7099

DANGEROUS GOODS UNIT

DRAWN BY: HJR DATE: November 20, 2020 SCALE: 3/16" = 1'-0"

DRAWING NO: Edmonton AB hz26 PreCon1 SHEET 3 OF 3